SPECIFICATIONS

Dot matrix Display 点阵产品规格书



MODEL: TOP-CC-D3457AUW-N3.6

客户承认	
APPROVED	
承认日期	
APPROVED DATE	

上海鼎晖科技股份有限公司

SHANGHAI TOPLITE TECHNOLOGY CO., LTD.

www.ledtoplight.com.cn www.ledtoplite.com

APPROVED 批准: ______ CHECKED 审核: _____ Liuqiang PREPARED 制作: ______ Liucuiping



上海鼎辉科技股份有限公司

SHANGHAI TOPLITE TECHNOLOGY CO.,LTD. Http://www.ledtoplight.com.cn www.ledtoplite.com

TECHNICAL DATA SHEET TOP-CC-D3457AUW-N3.6 <for3.5×4.3 mm/5×7DOT matrix digiti>

1 / 7

1. FEATURES

- * Low power requirement,
- X Solid state reliability.
- [∗] Wide viewing angle.
- * Easy mounting on P.C. boards.

2. DESCRIPTION

- * The TOP-CC-D3457AUW-N3.6 is a 1.3 inch (31.8mm)matrix height 5×7 matrix display.
- * This device is made with pale yellow dots and gray surface.

3. APPLICATION

- ※ Digital readout display.
- [∗] *※* Instrument panels.
- i in the second second

PART NO.	SIZE	CHIP EMITTED COLOR	FACE COLOR
TOP-CC-D3457AUW-N3.6	3.5×4.3 MM /5×7DOT MATRIX DIGITI	Blue	Gray



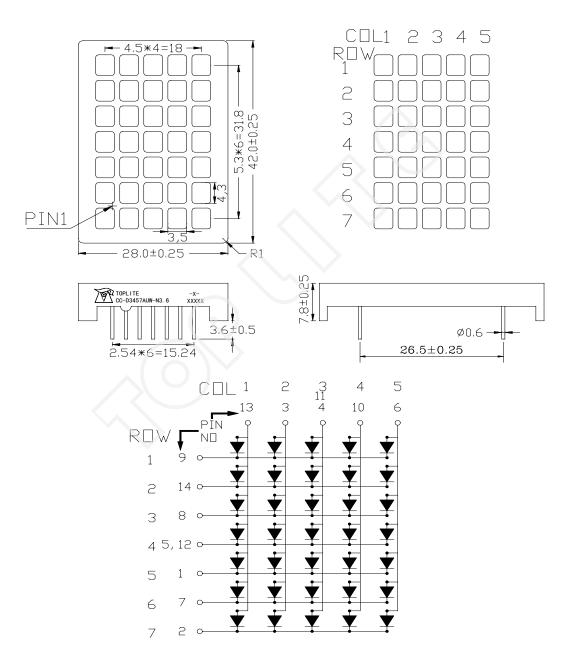
上海鼎辉科技股份有限公司

SHANGHAI TOPLITE TECHNOLOGY CO.,LTD. Http://www.ledtoplight.com.cn www.ledtoplite.com

TECHNICAL DATA SHEET TOP-CC-D3457AUW-N3.6 <FOR3.5×4.3 MM /5×7DOT MATRIX DIGITI>

2/7

4. PACKAGE DIMENSIONS & CIRCUIT DIAGRAM



Note:

All dimension tolerance is ± 0.25 mm unless otherwise noted.



TECHNICAL DATA SHEET TOP-CC-D3457AUW-N3.6 <for 3.5×4.3 mm /5×7dot matrix digiti>

3/7

5. ELECTRICAL/OPTICAL CHARACTERISTIC

5-1. ABSOLUTE MAXIMUM RATINGS (Ta=25°C)

PARAMETER	SYMBOL	VALUE	UNIT
Reverse Voltage	V _R	5	V/ dot *
Forward Current	$I_{\rm F}$	20	mA/ dot *
Peak Forward Current (1/10 Duty Cycle)	I _{PEAK}	120	mA/ dot *
Power Dissipation	P _D	80	mW/ dot *
Operating Temperature Range	T _A	- 25 ~ + 85	°C
Storage Temperature Range	T _{STG}	- 30 ~ + 85	°C
Solder Temperature	Tsol	260/3	°C/s

5-2. ELECTRICAL/OPTICAL CHARACTERISTICS (Ta=25°C)

PARAMETER	SYM	BOL	MIN.	TYP.	MAX.	UNIT	TEST CONDITIONS
		Т	26326	32907	39489		
Luminous Intensity	I_V	U	39490	49362	59235	ucd	I _F =10mA
		V	59236	74045	88854		
Forward Voltage	V	/ _F	2.8	3.2	3.5	v/ dot *	I _F =20mA
Color temperature	Т	C	7000	-	10000	K	I _F =20mA
Spectral Line Half-Width	Δ	λ	-	30	-	nm	I _F =20mA
Reverse Current	Ι	R	-	-	20	uA	V _R =5v

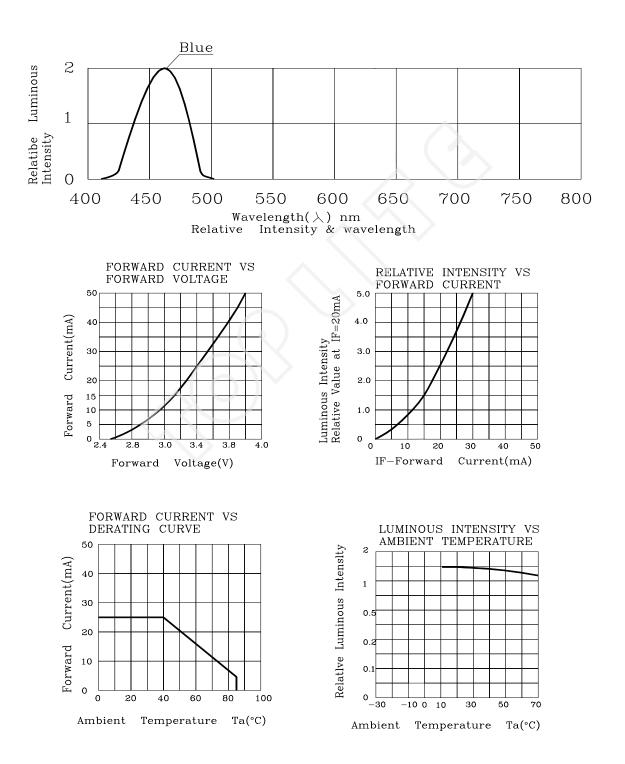
*The dot represents a chip.Each segment according to the principle diagram calculation of voltage and current.



TECHNICAL DATA SHEET TOP-CC-D3457AUW-N3.6 <for3.5×4.3 mm /5×7DOT matrix digiti>

4 / 7

5-3. ELECTRICAL/OPTICAL CHARACTERISTIC CURVES





上海鼎辉科技股份有限公司

SHANGHAI TOPLITE TECHNOLOGY CO.,LTD. Http://www.ledtoplight.com.cn www.ledtoplite.com

TECHNICAL DATA SHEET TOP-CC-D3457AUW-N3.6 <for 3.5×4.3 mm /5×7dot matrix digiti>

5 / 7

6. QUALITY CONTROL AND ASSURANCE

CLASSIFICATION	TEST ITEM	TEST CONDITION		
	OPERATION LIFE	Ta= Natural temperature If=12mA-25mA per dot or Ip=80mA/duty=1/8,Pw=1.25mS Ip=160mA/duty=1/16,Pw=1.mS(DOT) Test time=1000HRS(-24HRS+72HRS)		
ENDUTRANCE TEST	HIGH TEMPERATURE HIGH HUMIDITY STORAGE	Evaluate storage time of the device under high temperature and high humidity Ta=65°C±5°C RH=90-95% Test time=240HRS±2HRS		
	HIGH TEMPERATURE HIGH HUMIDITY REVERSE BIAS	Evaluate leakage current of the device under high temperature and high humidity $Ta=65^{\circ}C\pm5^{\circ}C$ RH=90-95% VR=5V Test time=500hrs(-24HRS+48HRS)		
	HIGH TEMPERATURE STORAGE	Evaluate reliability test of the device under high temperature Ta= $85^{\circ}C\pm5^{\circ}C$ Test time=1000HRS(-24HRS+72HRS)		
	LOW TEMPERATURE STORAGE	Evaluate reliability test of the device under low temperature Ta=-35 $^{\circ}C\pm5^{\circ}C$ Test time=1000HRS(-24HRS+72HRS)		
	TEMPERATURE CYCLING	Evaluate thermal expansion and cold contraction of the device under harsh temperature $Ta=85^{\circ}C\sim25^{\circ}C\sim-35^{\circ}C\sim25^{\circ}C$ time=30min 5min 30min 5min Cycle test:10cycles		
ENVIRONMENTAL TEST	THERMAL SHOCK	Evaluate structual and mechanical of the device under sudden thermal shock $Ta=85^{\circ}C\pm5^{\circ}C$ -35 $^{\circ}C\pm5^{\circ}C$ time=10min 10min Cycle test:10cycles		
	SOLOER RESISTANCE	Evaluate performance of the device withstand thermal shock during soldering T.sol=260°C±5°C time=10±1sec		
	SOLOER ABILITY	Evaluate solderability of the device T.sol= $230^{\circ}C \pm 5^{\circ}C$ time= 5 ± 1 sec		



TECHNICAL DATA SHEET TOP-CC-D3457AUW-N3.6 <for3.5×4.3 mm /5×7DOT matrix digiti>

6/7

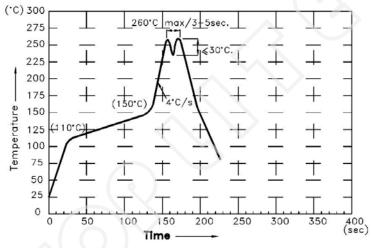
7. SOLDERING CONDITIONS

The recommended conditions for soldering are as follows. Because the component is made with epoxy resin, the units are susceptible to heat. Therefore, the preheating and soldering temperatures should be kept as low as possible to avoid damage.

7-1. Manual Soldering Conditions(with 1.5mm Iron tip). Iron Tip Temperature: 350°C Max, Time: 3s Max.Position: The iron should be situated at least 2mm away from

Position: The iron should be situated at least 2mm away from the root of the leads.

7-2. Through the Wave Soldering Conditions Wave Soldering Profile For Lead-free Through-hole LED.



- 7-3. Soldering General Notes:
 - a. Recommend manual soldering to be used only for repair and rework purposes. The soldering iron should not exceed 30W in power. The tip of the soldering iron should not touch the reflector case to avoid heat-damage.
 - b. Maintain the pre-heat and peak temperatures with dip units as low as possible and the times as short as is feasible, since the products are susceptible to heat during flow soldering.
 - c. After soldering, least three minutes for the component to cool to room temperature before further operations.
 - d. If components will undergo multiple soldering processes, or other processes where the components may be subjected to intense heat, please check with for compatibility.



TECHNICAL DATA SHEET TOP-CC-D3457AUW-N3.6 <for3.5×4.3 MM /5×7DOT MATRIX DIGITI>

7 / 7

8. Customer optional

*This is a TOPLITE standard specifications(no protective film, TOPLITE printing code). If you have special request, please make the following choices.

8-1. protetive film	add protetive film	do not add protetive film				
	protetive film left sidemm	other				
*protective film thic	ckness standard is 0.1 mm.					
8-2. printing code	TOPLITE standard printing code					
	Special printing code					
	Other					
8-3. Whether need produ	8-3. Whether need products with group					
	YES NO	Other				
8-4. Other requirements						
a						
b						
с.						