## **SPECIFICATIONS**

## LED Lamps 发光二极管产品规格书





MODEL: TOP-1003S9W25C

# 上海鼎辉科技股份有限公司 SHANGHAI TOPLITE TECHNOLOGY CO.,LTD.

www.ledtoplight.com.cn www.ledtoplite.com



SHANGHAI TOPLITE TECHNOLOGY CO.,LTD.

Http://www.ledtoplight.com.cn www.ledtoplite.com

## TECHNICAL DATA SHEET TOP-1003S9W25C <FOR 10.0MM ROUND TYPE LED LAMP >

1 / 7

#### 1. FEATURES

- **%** Round type.
- \* Low power requirement,
- High reliability and a broad range of colors and packages.
- Ph free.
- **X** RoHS compliant.

#### 2. DESCRIPTION

- \* These devices are designed from advanced optical grade epoxy, which provide superior high temperature performance and excellent moisture resistance.
- \* The LED lamps are available with different colors, intensities.

#### 3. APPLICATION

- **X** Indicator.
- **※** TV set.
- **X** Auto.
- **\*** Monitor

PART NO.	SIZE	CHIP EMITTED COLOR	FACE COLOR
TOP-1003S9W25C	10.0mm Round Type	White	Water Clear



SHANGHAI TOPLITE TECHNOLOGY CO.,LTD.

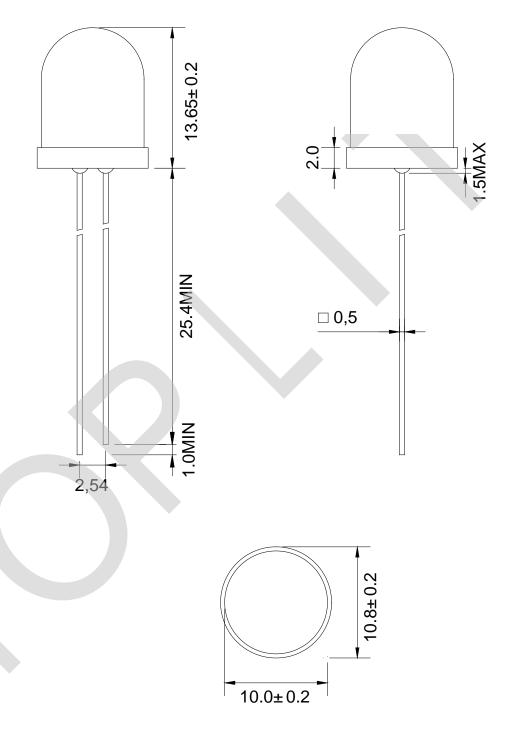
Http://www.ledtoplight.com.cn www.ledtoplite.com

## TECHNICAL DATA SHEET TOP-1003S9W25C <FOR 10.0

<FOR 10.0MM ROUND TYPE LED LAMP >

2/7

#### 4. PACKAGE DIMENSIONS & CIRCUIT DIAGRAM





SHANGHAI TOPLITE TECHNOLOGY CO.,LTD.

Http://www.ledtoplight.com.cn www.ledtoplite.com

## TECHNICAL DATA SHEET

 $TOP-1003S9W25C \qquad < FOR \ 10.0MM \ ROUND \ TYPE \ LED \ LAMP >$ 

3 / 7

#### 5. ELECTRICAL/OPTICAL CHARACTERISTIC

#### 5-1. ABSOLUTE MAXIMUM RATINGS (Ta=25°C)

PARAMETER	SYMBOL	VALUE	UNIT
Reverse Voltage	$V_R$	5	V/seg
Forward Current	$I_{\mathrm{F}}$	30	mA/seg
Peak Forward Current (1/10 Duty Cycle)	$I_{ m PEAK}$	150	mA/seg
Power Dissipation	$P_{D}$	80	mW/seg
Operating Temperature Range	T <sub>A</sub>	- 40 ~ + 85	$^{\circ}$
Storage Temperature Range	$T_{STG}$	- 40 ~ + 85	$^{\circ}$
Solder Temperature	Tsol	260/3	℃/s



SHANGHAI TOPLITE TECHNOLOGY CO.,LTD.

Http://www.ledtoplight.com.cn www.ledtoplite.com

#### TECHNICAL DATA SHEET

 $TOP-1003S9W25C \qquad < FOR \ 10.0 MM \ ROUND \ TYPE \ LED \ LAMP >$ 

4/7

### 5-2. ELECTRICAL/OPTICAL CHARACTERISTICS (Ta=25°C)

PARAMETER	SYMBOL		MIN.	TYP.	MAX.	UNIT	TEST CONDITIONS
Luminous Intensity	Iv	M	6145	-	7987	mcd	I <sub>F</sub> =20mA
		N	7988	-	10383		
		Р	10384	-	13499		
Forward Voltage	$V_{\mathrm{F}}$		2.80	3.10	3.80	v	I <sub>F</sub> =20mA
Viewpoint	$2\theta_{1/2}$		-	24	-	deg	I <sub>F</sub> =20mA
Color Temperature	Tc		-	7430	-	K	I <sub>F</sub> =20mA
	X	Axis	-	0.3005	-		IF 20A
Color coordinates	Y	Axis	-	0.3139	-		IF=20mA
Luminous Flux	Φ		-	3.425	-	lm	I <sub>F</sub> =20mA
Luminous Efficiency	η		-	56.67	-	lm/W	I <sub>F</sub> =20mA
Spectral Line Half-Width	Δλ		-	30	<u> </u>	nm	I <sub>F</sub> =20mA
Reverse Current	$I_R$		-	-	10	uA	V <sub>R</sub> =5V



SHANGHAI TOPLITE TECHNOLOGY CO.,LTD.

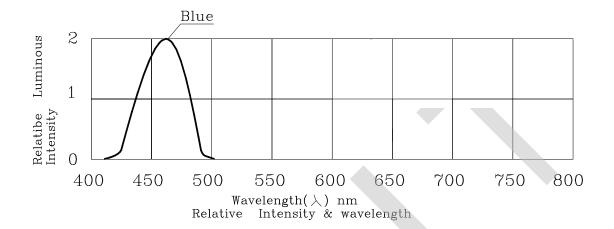
Http://www.ledtoplight.com.cn www.ledtoplite.com

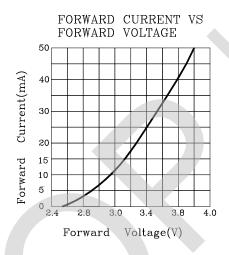
## TECHNICAL DATA SHEET TOP-1003S9W25C <FOR 10.0

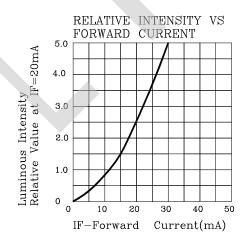
<FOR 10.0MM ROUND TYPE LED LAMP >

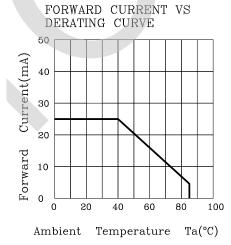
5/7

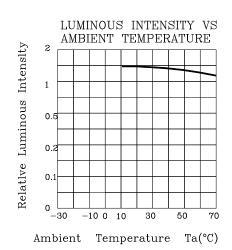
#### 5-3. ELECTRICAL/OPTICAL CHARACTERISTIC CURVES













SHANGHAI TOPLITE TECHNOLOGY CO.,LTD.

Http://www.ledtoplight.com.cn www.ledtoplite.com

#### TECHNICAL DATA SHEET

 $TOP-1003S9W25C \qquad < FOR \ 10.0MM \ ROUND \ TYPE \ LED \ LAMP >$ 

6/7

### 6. QUALITY CONTROL AND ASSURANCE

CLASSIFICATION	TEST ITEM	TEST CONDITION		
ENDUTRANCE TEST	OPERATION LIFE	Ta=under room temperature  If=12mA-25mA per segment or Ip=80mA/duty=1/8,Pw=1.25mS  Ip=160mA/duty=1/16,Pw=1.mS(DOT)  Test time=1000HRS(-24HRS+72HRS)		
	MOISTURE	Ta=65°C±5°C RH=90-95% Test time=240HRS±2HRS		
	HIGH TEMPERATURE HIGH HUMIDITY REVERSE BIAS	Ta=65°C±5°C RH=90-95% VR=5V Test time=500hrs(-24HRS+48HRS)		
	HIGH TEMPERATURE STORAGE	To evaluate device's durability for long term storage in high temperature $Ta=85^{\circ}\text{C}\pm5^{\circ}\text{C} \qquad \text{Test time}=1000\text{HRS}(-24\text{HRS}+72\text{HRS})$		
	LOW TEMPERATURE STORAGE	Ta=-35°C±5°C Test time=1000HRS(-24HRS+72HRS)		
	TEMPERATURE CYCLING	Ta=85 $^{\circ}$ C $\sim$ 25 $^{\circ}$ C $\sim$ -35 $^{\circ}$ C time=30min 5min 30min 5min Cycle test:10cycles		
ENVIRONMENTAL TEST	THERMAL SHOCK	Ta=85°C±5°C ~-35°C±5°C time=10min 10min Cycle test:10cycles		
	SOLOER RESISTANCE	T.sol=260°C±5°C time=10±1sec		
	SOLOER ABILITY	T.sol=230°C±5°C time=5±1sec		



SHANGHAI TOPLITE TECHNOLOGY CO.,LTD.

Http://www.ledtoplight.com.cn www.ledtoplite.com

## TECHNICAL DATA SHEET TOP-1003S9W25C <FOR 10.0MM

<FOR 10.0MM ROUND TYPE LED LAMP >

7/7

#### 7. SOLDERING CONDITIONS

The recommended conditions for soldering are as follows.

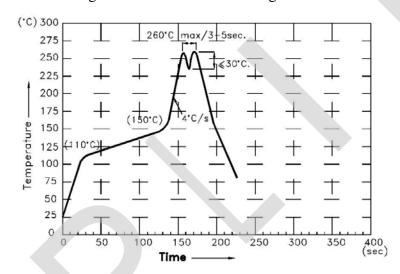
Because the component is made with epoxy resin, the units are susceptible to heat. Therefore, the preheating and soldering temperatures should be kept as low as possible to avoid damage.

**7-1.** Manual Soldering Conditions(with 1.5mm Iron tip ).

Iron Tip Temperature: 350°C Max, Time: 3s Max.

Position: The iron should be situated at least 2mm away from the root of the leads.

**7-2.** Through the Wave Soldering Conditions Wave Soldering Profile For Lead-free Through-hole LED.



#### **7-3.** Soldering General Notes:

- a. Recommend manual soldering to be used only for repair and rework purposes. The soldering iron should not exceed 30W in power. The tip of the soldering iron should not touch the reflector case to avoid heat-damage.
- b. Maintain the pre-heat and peak temperatures with dip units as low as possible and the times as short as is feasible, since the products are susceptible to heat during flow soldering.
- c. After soldering, least three minutes for the component to cool to room temperature before further operations.
- d. If components will undergo multiple soldering processes, or other processes where the components may be subjected to intense heat, please check with for compatibility.