# SPECIFICATIONS

# Backlight 背光源产品规格书

# TOPLITC



MODEL: TBL-81158UW12

# 上海鼎晖科技股份有限公司

SHANGHAI TOPLITE TECHNOLOGY CO., LTD.

www.ledtoplight.com.cn www.ledtoplite.com



SHANGHAI TOPLITE TECHNOLOGY CO.,LTD. Http://www.ledtoplight.com.cn www.ledtoplite.com

#### TECHNICAL DATA SHEET TBL-81158UW12

1/6

# 1. FEATURES

- % 79 $\times$ 144mm is emitting surface size of backlight
- \* Low power requirement, solid state reliability.
- \* Multicolor available, stackable horizontally.
- \* Categorized for luminous intensity.
- \* Easy mounting on P.C. boards.
- \* Remain within RoHS compliant version.

### 2. DESCRIPTION

<sup>™</sup> The TBL-81158UW12 is a 79×144mm

emitting surface backlight.

# **3. APPLICATION**

- X General lighting solutions
- ☆ LCD display backlight

| PART NO.      | SIZE     | CHIP EMITTED COLOR |  |
|---------------|----------|--------------------|--|
| TBL-81158UW12 | 79×144mm | White              |  |



上海鼎晖科技股份有限公司

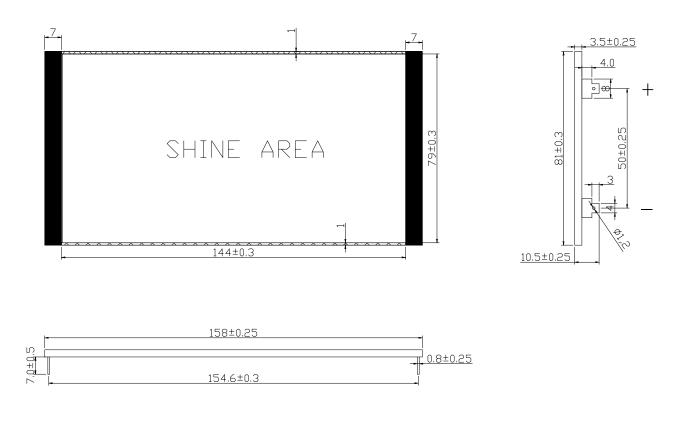
SHANGHAI TOPLITE TECHNOLOGY CO.,LTD. Http://www.ledtoplight.com.cn www.ledtoplite.com

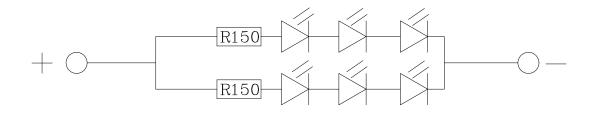
#### TECHNICAL DATA SHEET TBL-81158UW12

2/6

### 4. PACKAGE DIMENSIONS & CIRCUIT DIAGRAM

PACKAGE DIMENSIONS







SHANGHAI TOPLITE TECHNOLOGY CO.,LTD. Http://www.ledtoplight.com.cn www.ledtoplite.com

#### TECHNICAL DATA SHEET TBL-81158UW12

3/6

# 5. ELECTRICAL/OPTICAL CHARACTERISTIC

# 5-1. ABSOLUTE MAXIMUM RATINGS (Ta=25°C)

| PARAMETER                              | SYMBOL            | VALUE       | UNIT |
|--|-------------------|-------------|------|
| Reverse Voltage                        | V <sub>R</sub>    | 5           | V    |
| Peak Forward Current (1/10 Duty Cycle) | I <sub>PEAK</sub> | 60          | mA   |
| Power Dissipation                      | P <sub>D</sub>    | 480         | mW   |
| Operating Temperature Range            | T <sub>A</sub>    | - 35 ~ + 85 | °C   |
| Storage Temperature Range              | T <sub>STG</sub>  | - 35 ~ + 85 | °C   |

# 5-2. ELECTRICAL/OPTICAL CHARACTERISTICS (Ta=25°C)

| PARAMETER                | SYMBOL      | MIN. | ТҮР. | MAX. | UNIT |
|--------------------------|-------------|------|------|------|------|
| Forward Current          | If          | 25   | 32.5 | 35   | mA   |
| Forward Voltage          | $V_{\rm f}$ | -    | 12   | -    | V    |
| Peak Emission Wavelength | λp          | -    | -    | -    | nm   |
| Spectral Line Half-Width | Δλ          | -    | 30   | -    | nm   |
| Color temperature        | ТС          | 5500 | -    | 6500 | K    |
| Luminous Uniformity      | -           | -    | 80%  | -    | -    |
| Brightness               | -           | 300  | -    | 600  | cd/m |
| Discreteness             | -           | -    | 20%  | -    | -    |



上海鼎晖科技股份有限公司

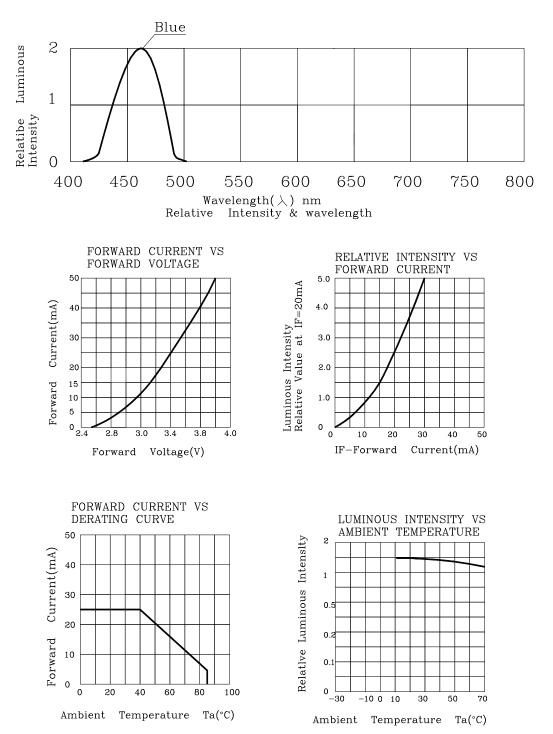
SHANGHAI TOPLITE TECHNOLOGY CO.,LTD. Http://www.ledtoplight.com.cn www.ledtoplite.com

#### TECHNICAL DATA SHEET TBL-81158UW12

4/6

#### 5-3. ELECTRICAL/OPTICAL CHARACTERISTIC CURVES

## **ELECTRICAL/OPTICAL CHARACTERISTIC (2)**





# 上海鼎晖科技股份有限公司

SHANGHAI TOPLITE TECHNOLOGY CO.,LTD. Http://www.ledtoplight.com.cn www.ledtoplite.com

## TECHNICAL DATA SHEET TBL-81158UW12

5/6

# 6. QUALITY CONTROL AND ASSURANCE

| CLASSIFICATION        | TEST ITEM   | TEST CONDITION  |  |  |
|-----------------------|---|---|--|--|
| ENDUTRANCE<br>TEST    | OPERATION LIFE                                    | Ta=under room temperature<br>If=12mA-25mA per segment or Ip=80mA/duty=1/8,Pw=1.25mS<br>Ip=160mA/duty=1/16,Pw=1.mS(DOT)<br>Test time=1000HRS(-24HRS+72HRS) |  |  |
|                       | MOISTURE  | Ta=65℃±5℃ RH=90-95% Test time=240HRS±2HRS   |  |  |
|                       | HIGH TEMPERATURE<br>HIGH HUMIDITY<br>REVERSE BIAS | Ta=65°C±5°C RH=90-95% VR=5V<br>Test time=500hrs(-24HRS+48HRS)   |  |  |
|                       | HIGH TEMPERATURE<br>STORAGE                       | To evaluate device's durability for long term storage in high<br>temperature<br>Ta=85°C±5°C Test time=1000HRS(-24HRS+72HRS)                               |  |  |
|                       | LOW TEMPERATURE<br>STORAGE                        | Ta=-35°C±5°C Test time=1000HRS(-24HRS+72HRS)  |  |  |
| ENVIRONMENTAL<br>TEST | TEMPERATURE<br>CYCLING                            | Ta=85°C $\sim$ 25°C $\sim$ -35°C time=30min 5min 30min 5min Cycle test:10cycles   |  |  |
|                       | THERMAL SHOCK                                     | Ta=85°C±5°C $\sim$ -35°C±5°C time=10min 10min Cycle test:10cycles   |  |  |
|                       | SOLOER RESISTANCE                                 | T.sol=260°C±5°C time=10±1sec  |  |  |
|                       | SOLOER ABILITY                                    | T.sol=230°C±5°C time=5±1sec   |  |  |



SHANGHAI TOPLITE TECHNOLOGY CO.,LTD. Http://www.ledtoplight.com.cn www.ledtoplite.com

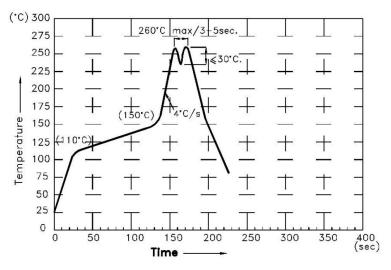
6/6

### TECHNICAL DATA SHEET TBL-81158UW12

7. SOLDERING CONDITIONS

The recommended conditions for soldering are as follows. Because the component is made with epoxy resin, the units are susceptible to heat. Therefore, the preheating and soldering temperatures should be kept as low as possible to avoid damage.

- 7-1. Manual Soldering Conditions(with 1.5mm Iron tip ). Iron Tip Temperature: 350°C Max, Time: 3s Max. Position: The iron should be situated at least 2mm away from the root of the leads.
- 7-2. Through the Wave Soldering Conditions Wave Soldering Profile For Lead-free Through-hole LED.



- 7-3. Soldering General Notes:
  - a. Recommend manual soldering to be used only for repair and rework purposes. The soldering iron should not exceed 30W in power. The tip of the soldering iron should not touch the reflector case to avoid heat-damage.
  - b. Maintain the pre-heat and peak temperatures with dip units as low as possible and the times as short as is feasible, since the products are susceptible to heat during flow soldering.
  - c. After soldering, least three minutes for the component to cool to room temperature before further operations.
  - d. If components will undergo multiple soldering processes, or other processes where the components may be subjected to intense heat, please check with for compatibility.