## **SPECIFICATIONS**

## LED Lamps 发光二极管产品规格书





**MODEL: TOP-304BSAT-326-H302G** 

## 上海鼎辉科技股份有限公司

SHANGHAI TOPLITE TECHNOLOGY CO.,LTD.

www.ledtoplight.com.cn www.ledtoplite.com



SHANGHAI TOPLITE TECHNOLOGY CO, LTD. Http://www.ledtoplight.com.cn www.ledtoplite.com

## TECHNICAL DATA SHEET TOP-304BSAT-326-H302G

<FOR 3.0mm 1PCS Assembly Type LED Lamp >

1/6

#### 1. FEATURES

- We only type.
- \* Low power requirement,
- \* High reliability and a broad range of colors and packages.
- Pb free.
- **%** RoHS compliant.

#### 2. DESCRIPTION

- \* These devices are designed from advanced optical grade epoxy, which provide superior high temperature performance and excellent moisture resistance.
- \* The LED lamps are available with different colors, intensities.

#### 3. APPLICATION

- **X** Indicator.
- ※ TV set.
- **\*** Monitor

PART NO.	SIZE	CHIP EMITTED COLOR	FACE COLOR
TOP-304BSAT-326-H302G	3.0mm 1PCS Assembly Type	Red	Red Transparent



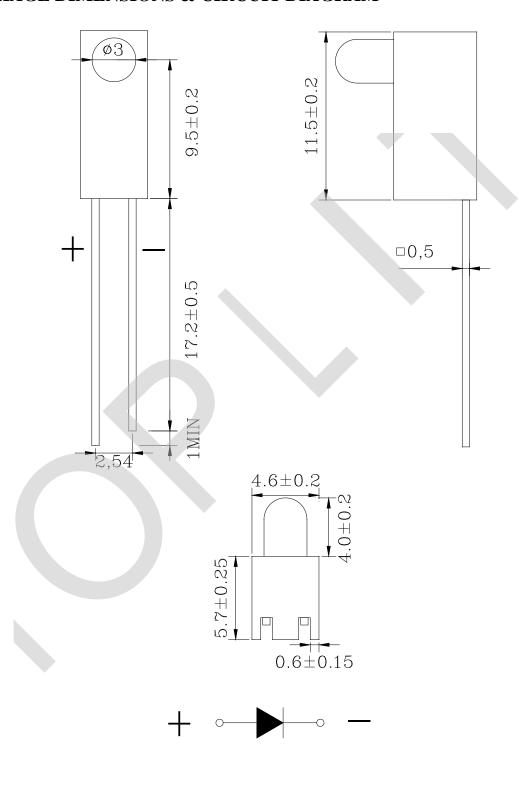
SHANGHAI TOPLITE TECHNOLOGY CO.,LTD. Http://www.ledtoplight.com.cn www.ledtoplite.com

TECHNICAL DATA SHEET TOP-304BSAT-326-H302G

<FOR 3.0mm 1PCS Assembly Type LED Lamp >

2/6

#### 4. PACKAGE DIMENSIONS & CIRCUIT DIAGRAM





SHANGHAI TOPLITE TECHNOLOGY CO.,LTD. Http://www.ledtoplight.com.cn www.ledtoplite.com

# TECHNICAL DATA SHEET TOP-304BSAT-326-H302G

<FOR 3.0mm 1PCS Assembly Type LED Lamp >

3/6

#### 5. ELECTRICAL/OPTICAL CHARACTERISTIC

#### 5-1. ABSOLUTE MAXIMUM RATINGS (Ta=25°C)

PARAMETER PER SEGMENT	SYMBOL	MAX	UNIT	
Reverse Voltage		5	V	
Forward Current	$I_{\mathrm{F}}$	30	mA	
Peak Forward Current (1/10 Duty Cycle)	$I_{PEAK}$	150	mA	
Power Dissipation	$P_{\mathrm{D}}$	80	mW	
Operating Temperature Range	T <sub>A</sub>	- 40 ~ + 85	$^{\circ}\!\!\!\!\!\!\!\!\!\!\!\!\!\!\!\!\!\!\!\!\!\!\!\!\!\!\!\!\!\!\!\!\!\!\!\!$	
Storage Temperature Range	$T_{STG}$	- 40 ~ + 85	$^{\circ}\!\!\!\!\!\!\!\!\!\!\!\!\!\!\!\!\!\!\!\!\!\!\!\!\!\!\!\!\!\!\!\!\!\!\!\!$	
Solder Temperature 1/16 inch below seating plane for 3 seconds MAX 260°C				

#### 5-2. ELECTRICAL/OPTICAL CHARACTERISTICS (Ta=25°C)

PARAMETER	SYM	BOL	MIN.	TYP.	MAX.	UNIT	TEST CONDITIONS
Luminous Intensity	,	A	100	1	464	mcd	I <sub>F</sub> =20mA
	Iv	В	465	1	650		
Forward Voltage	V	F	1.70	2.10	2.40	v	I <sub>F</sub> =20mA
Viewpoint	26	1/2	-	8	-	deg	I <sub>F</sub> =20mA
Peak Emission Wavelength	λ	p	-	640	-	nm	I <sub>F</sub> =20mA
Spectral Line Half-Width	Δλ		-	20	-	nm	I <sub>F</sub> =20mA
Reverse Current	I	R	-	-	10	uA	V <sub>R</sub> =5v



SHANGHAI TOPLITE TECHNOLOGY CO.,LTD.

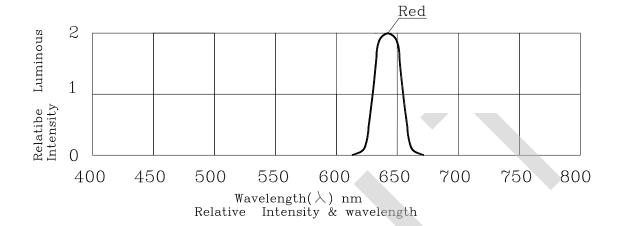
 $Http://www.ledtoplight.com.cn \\ www.ledtoplite.com$ 

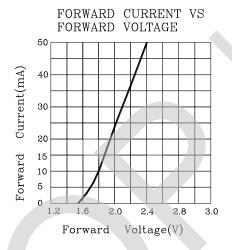
# TECHNICAL DATA SHEET TOP-304BSAT-326-H302G

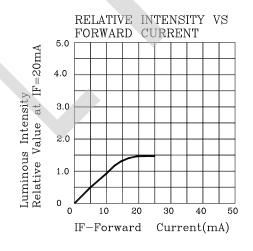
<FOR 3.0mm 1PCS Assembly Type LED Lamp >

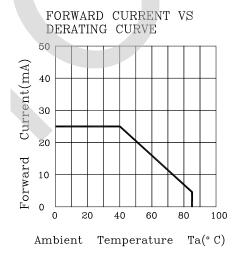
4/6

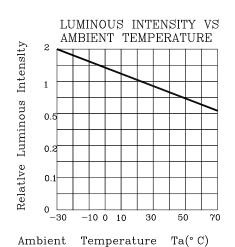
#### 5-3. ELECTRICAL/OPTICAL CHARACTERISTIC CURVES













SHANGHAI TOPLITE TECHNOLOGY CO.,LTD. Http://www.ledtoplight.com.cn www.ledtoplite.com

### TECHNICAL DATA SHEET $TOP-304BSAT-326-H302G \quad < \text{FOR 3.0mm 1PCS Assembly Type LED Lamp} > \\$

5/6

#### 6. QUALITY CONTROL AND ASSURANCE

CLASSIFICATION	TEST ITEM	TEST CONDITION		
ENDUTRANCE TEST	OPERATION LIFE	Ta=under room temperature  If=12mA-25mA per segment or Ip=80mA/duty=1/8,Pw=1.25mS  Ip=160mA/duty=1/16,Pw=1.mS(DOT)  Test time=1000HRS(-24HRS+72HRS)		
	MOISTURE	Ta=65°C±5°C RH=90-95% Test time=240HRS±2HRS		
	HIGH TEMPERATURE HIGH HUMIDITY REVERSE BIAS	Ta=65°C±5°C RH=90-95% VR=5V Test time=500hrs(-24HRS+48HRS)		
	HIGH TEMPERATURE STORAGE	To evaluate device's durability for long term storage in high temperature $Ta=85^{\circ}\text{C}\pm5^{\circ}\text{C} \qquad \text{Test time}=1000\text{HRS}(-24\text{HRS}+72\text{HRS})$		
	LOW TEMPERATURE STORAGE	Ta=-35°C±5°C Test time=1000HRS(-24HRS+72HRS)		
ENVIRONMENTAL TEST	TEMPERATURE CYCLING	Ta=85°C ~25°C ~-35°C time=30min 5min 30min 5min Cycle test:10cycles		
	THERMAL SHOCK	Ta=85°C±5°C ~-35°C±5°C time=10min 10min Cycle test:10cycles		
	SOLOER RESISTANCE	T.sol=260°C±5°C time=10±1sec		
	SOLOER ABILITY	T.sol=230°C±5°C time=5±1sec		



SHANGHAI TOPLITE TECHNOLOGY CO.,LTD.

Http://www.ledtoplight.com.cn www.ledtoplite.com

## TECHNICAL DATA SHEET TOP-304BSAT-326-H302G

<FOR 3.0mm 1PCS Assembly Type LED Lamp >

6/6

#### 7. SOLDERING CONDITIONS

The recommended conditions for soldering are as follows.

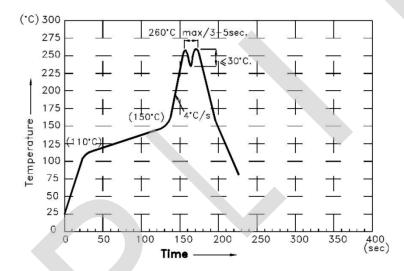
Because the component is made with epoxy resin, the units are susceptible to heat. Therefore, the preheating and soldering temperatures should be kept as low as possible to avoid damage.

**7-1.** Manual Soldering Conditions(with 1.5mm Iron tip ).

Iron Tip Temperature: 350°C Max, Time: 3s Max.

Position: The iron should be situated at least 2mm away from the root of the leads.

**7-2.** Through the Wave Soldering Conditions Wave Soldering Profile For Lead-free Through-hole LED.



#### **7-3.** Soldering General Notes:

- a. Recommend manual soldering to be used only for repair and rework purposes. The soldering iron should not exceed 30W in power. The tip of the soldering iron should not touch the reflector case to avoid heat-damage.
- b. Maintain the pre-heat and peak temperatures with dip units as low as possible and the times as short as is feasible, since the products are susceptible to heat during flow soldering.
- c. After soldering, least three minutes for the component to cool to room temperature before further operations.
- d. If components will undergo multiple soldering processes, or other processes where the components may be subjected to intense heat, please check with toplight for compatibility.